

RAILING PRODUCT CATALOG

ND

AINS

L. Y

YHE ORDINARY



NEVER A BARRIER TO YOUR VISION.

Fortress[®] is one of the strongest brands in the railing industry because we always push to the leading edge. From commercial, code tested products to diverse residential styles, Fortress is a category creator. It's evident in our complete line of railing solutions for Outdurable[™] Living.

Our collection of products is built on the strength of more than 50 years of innovation. We give you endless options, custom solutions and unparalleled support. So whether you're looking for aluminum, steel or a different aesthetic entirely, you can feel secure in your choice. With Fortress, your imagination won't be boxed in.



1 QUALITY

We coat our products with durable, multi-layered anti-corrosion coating technology adapted from the high-end automotive industry. This translates into virtually maintenance-free and long-lasting railing products.

2 STRENGTH

Fortress[®] is focused on and committed to manufacturing the strongest railing systems on the market. We are proactive in having our products tested to meet or exceed codes for various applications.

3 INNOVATION

Fortress is an industry leader with innovations like our proprietary pre-welded panel systems, modular caps, and lighting system. We are committed to designing groundbreaking products to enhance the decking and railing industry. Why? Because they ultimately transform outdoor spaces.

4 VERSATILITY

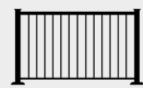
We offer a full range of railing product lines each of which can be customized. With limitless combination possibilities, our railing is ideal for any project.

5 EASE OF INSTALLATION

Our railings are easy to install with simple to use bracket systems and installation components. This approach drastically reduces installation time.


PAGE 6 STEEL RAILING


Fortress[®] Fe²⁶ steel railing is a prewelded, easily customized and enhanced version of traditional wrought iron railing.





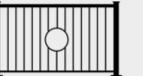
Fe²⁶ Traditional Infill








Fe²⁶ H-Series Cable Infill Fe²⁶ V-Series Cable Infill




Fe²⁶ Ornamental Infill



Fe²⁶ Pure View[®] Glass Baluster Infill

Fe²⁶ PLUS | Commercial Steel Railing

Commercial projects require onsite welding and fabrication. But with Fortress Fe²⁶ PLUS commercial steel railing, installation time is cut in half.



PAGE 20 **ALUMINUM RAILING**

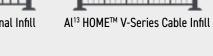
An affordable, high quality, long-lasting railing system that is virtually maintenance-free.



A 13


HOME[™]







Glass Infill Panel



Al¹³ HOME[™] Pure View[®] Glass Baluster Infill







HANDRAIL SYSTEMS

to transform your individual

project design into reality.

Three unique looks for wood or composite railing, each series offers its own style and identity

BALUSTERS Metal Baluster Infill

An important part of making your ramp or stairs friendly for those who need assistance.

FORTRESSACCENTS™ Lighting & Accessories

Check out our brilliant collection of LED lighting accessories, post caps and post base covers.

Resources 48

Al¹³ PLUS | Aluminum Railing

An innovative, first of its kind, fully pre-welded aluminum railing system for residential and commercial applications.









THE STRENGTH OF S.T.E.E.L. THE POWER OF FORTRESS.

SAFE - TOUGH - EFFICIENT - EASY - LASTING

Fortress® Fe²⁶ steel railing stands strong and stands out. You'll rest easy knowing your railing brings unparalleled durability and elegance to any patio, deck or balcony. Achieving your outdoor vision has never been easier thanks to the countless ways to customize. Sustainably built, this railing system will provide safety and style for years to come.



FEATURES & BENEFITS

EASY INSTALLATION | Save time and money with options for pre-welded panelized infills and pre-attached brackets on posts.

SAFE & CODE COMPLIANT | Durable steel is tested to ensure peace of mind for your family and friends. Backed by a 15-year limited warranty.

WEATHER RESISTANT | UV fade and moisture resistance locks in the beauty the first day and every day.

DESIGN CUSTOMIZATION | Find your perfect look with three top rail options, including a drink rail and numerous infill options. Add FortressAccents[™] LED Lighting and safely enjoy your outdoor space anytime, day or night.



COLORS



- Simple Assembly -

EASY AS 1, 2, 3, FORTRESS

Fe²⁶

STEEL RAILING


INFILL PANELS

Infill panels can be used with several types of posts such as steel, wood, vinyl or composite

V-Series Cable Black Sand Only

Level

Traditional





- 6' | Actual 69.5" (1765mm)
- 8' | Actual 93.5" (2375mm)
- 10' | Actual 117.5" (2985mm)

Fe26 10' railing is only available in 34" panels and must be installed with Fortress® Universal Brackets (UB-04) and either: Fe²⁶ cap rail clips (5 minimum) and a deck board/drink rail: minimum 0.75" (19mm) thickness of board: maximum board width of 5.5" (140mm) or Fortress 10' Colonial Round Accent Top Rail (ATR)

Axis Horizontal

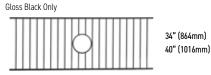
Black Sand Only

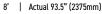



6' | Actual 69.5" (1765mm)

8' | Actual 93.5" (2375mm)

Ornamental









Adjustable Traditional



28" (711mm) 32" (813mm) CA only 34" (864mm) 38" (965mm) CA only 40" (1016mm)

6' | Actual 72" (1829mm) 8' | Actual 93.5" (2375mm)

Adjustable Axis Horizontal Black Sand Only




6' | Actual 71.99" (1829mm) 8' | Actual 95.99" (2438mm) Axis stair panels must be mounted using SSB-04 brackets

Pure View[®] Adjustable Glass Balusters & Top & Bottom Rails



H-Series Cable Black Sand Only




4' | Actual 45.5" (1156mm)

6' | Actual 69.5" (1765mm)

8' | Actual 93.5" (2375mm)

Pure View[®] Glass Balusters & Top & Bottom Rails



40" (1016mm)



34" (864mm)

40" (1016mm)



Adjustable V-Series Cable Black Sand Only

× 31° - 38

8' | Actual 93.5" (2362mm)


Adjustable H-Series Cable Black Sand Only

20

40" (1016mm) L 31° - 38°

34" (864mm)

8' | Actual 93.5" (2362mm) H-Series stair panels must be mounted using SSB-05 brackets



Follow local building codes for support requirements.

MORE WAYS TO CUSTOMIZE.

INFILL OPTIONS

Empower your customers to never settle with Fe²⁶ steel railing. Completely customizable and affordable with an array of infill options to add personality to any outdoor living space.




Fe²⁶

Traditional Infill

Fe²⁶ V-Series*

Cable Infill

*Approved for residential and commercial applications




Fe²⁶ Axis Horizontal Infill

17-		
- 5		-

Fe²⁶ H-Series* Cable Infill



Fe²⁶ Ornamental Infill



Fe²⁶ Pure View[®] Glass Baluster Infill



STEEL RAILING

POSTS & BRACKETS

Posts

Fe²⁶

 39.5" (1003mm) Surface Mount

 39.5" (1003mm) Post with Pre-Attached Brackets

 49" (1245mm) Fascia Mount

 Use 39.5" (1003mm) Post with 34" (864mm) Level Railing Infill Panel or with 28" (711mm) Level Railing Infill Panel when using Accent Top Panel (ATP). Use 49" (1245mm) Post for 34" (1003mm) Stair Railing Infill Panel.

45.5" (1156mm) Surface Mount 45.5" (1156mm) Post with Pre-Attached Brackets 55" (1397mm) Fascia Mount

Use 45.5" (1156mm) Post with 40" (1016mm) Level Railing Infill Panel or 34" (864mm) Level Railing Panel when using Accent Top Panel (ATP). 34" (864mm) Stair Railing Infill Panel can be use with 45.5 (1159mm) Surface Mount Post. Use 40" (1016mm) Level Railing Infill Panel with 45.5" (1156mm) Post with Pre-Attached Bracket (2"/51mm bottom rail) for 42" (1067mm) install.

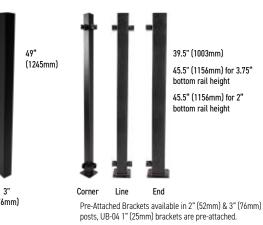


55" (1397mm) Surface Mount Post Use with 40" (1016mm) Stair Railing Infill Panel

Post Base Cover (included in Post Box with 39.5" (1003mm), 45.5" (1156mm) and 55" (1397mm) Post with base plate)

49" (1245mm) Adjustable Stair Stringer Post can be used with any of FBP's Level or Adjustable Steel Infill Panels when used in conjunction with c-channel. No welding required.





Pre-Attached Brackets

Brackets

SREEKS SERVICE

For stair panel installation, use taller posts, Universal Brackets with angle adjusters, adjustable Collar Brackets or Simplified Stair Brackets.

Universal Bracket

Hidden Fasteners (Patented)





TRANSPORT DESCRIPTION

UB (Level) 04 (1"/25mm) 05 (1.25"/32mm)

UB-ANG 04 (1"/25mm) 05 (1.25"/32mm) Add to Universal Bracket for Stair or Angle/Miter Application

Use UB05 when installing ATP with Fe²⁶.

Collar Bracket

Traditional Fasteners







CB (Level) 04 (1"/25mm) 05 (1.25"/32mm) CBS-ADJ (Angle/Miter) 04 (1"/25mm) CB-ADJ (Stair) 04 (1"/25mm)

Use CB05 when installing ATP with Fe²⁶.

Patio Bracket

(For on-grade use only - 30" (762mm) or less above ground)





Patio Bracket Standard (Level)

Patio Bracket ADJ Stair or Angle/Miter Applications

POSTS & BRACKETS

Fascia Mount Bracket





Straight Bracket 2" (51mm) 3" (76mm)

Inside Corner Bracket **Outside Corner Bracket** 2" (51mm) 3" (76mm)

Simplified Stair Bracket For stair applications only. One package of 4 brackets are needed to install one stair panel.



SSB 04 (1"/25mm) 05 (1.25"/32mm) Required for Horizontal Stair Railing panel applications (Axis & H-Series)

8 PERSONALIZATION

2" (51mm)

3" (76mm)

Panel Accessories

Accent Top Panel | Actual 93.5" (2375mm) x 6" (152mm) Adds 5" overall height to the top of the railing panel

8' Ring Top

00000000 00000 \cap 0000 \cap

8' Circle Top



8' 3 Rail

Ornaments

Available in Gloss Black and to be used for ornamental panels only







4CS



2D Star

3D Star

Mountains

PRE-WELDED NELS WITH PATENTED BRACKET SYSTEM

RESISTS RUST & CORROSION

PRE-GALVANIZED

STEEL RAILING Fe²⁶

8 PERSONALIZATION

Accent Top Rail | Actual 93.5" (2375mm)



8' | Colonial Round 10' | Colonial Round 10' ATR is 117.5" (2985mm)







8' | Actual 93.5" (2362mm) Available for Cable only

Use to attach wood or composite board to top rail of panel

Cap Rail Clip

Knuckles Use to add a unique look to your railing balusters



Post Accessories

Caps Without Lighting Capability



Pressed Dome Cap 2" (51mm) | 3" (76mm)



Ball Cap 2" (51mm) | 3" (76mm) (Gloss Black only)



Total of 4 lights.

With Lighting Capability

Available in 1" Cap Rail Clip

and 1.25" Cap Rail Clip.


Caps

LED Cap Light Kit LED Glow Light Kit Light 1, 2, 3 or all 4 sides. Available in 2" (51mm), 3" (76mm), 3.5" (89mm), 4" (102mm), 5" (127mm) and 6" (152mm)

GATES

Hinges, Locks, and Latches sold separately

Traditional Gate



40" (1016mm)

34.5" (876mm) Fits a standard 36" (914mm) opening

V-Series Cable Gate

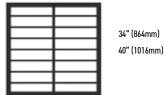


34.5" (876mm) Fits a standard 36" (914mm) opening

Gate Uprights For use with Fe²⁶ Traditional Infill Panel



Axis Horizontal Gate



H-Series Cable Gate



34.5" (876mm) Fits a standard 36" (914mm) opening

Gate Kit #2



Hinge Lock & Latch

Works with all Fe²⁶ Gates and Gate Uprights Kit includes a Latch and 2 Hinges

12

^{34.5&}quot; (876mm) Fits a standard 36" (914mm) opening

LOOKING FOR MORE?

CHECK OUT OUR RESOURCES AND SCAN THE QR CODES BELOW.













Steel Railing

13





STEEL. RAILING THAT MEANS BUSINESS.

SAFE - TOUGH - EFFICIENT - EASY - LASTING

Fortress[®] is redefining the commercial steel railing category with pre-welded panels that are code tested and safety approved. Traditional commercial projects require onsite welding and fabrication. But with Fortress Fe²⁶ PLUS commercial steel railing, installation time is cut in half. Building professionals will love installing the product and recognize they can get more done in less time than the traditional method. Customization is also available for projects that have specifications outside the standard picket design.




FEATURES & BENEFITS

EASY INSTALLATION | Our pre-welded panel and bracket system cuts installation nearly in half, saving you time and money.

SAFE AND CODE COMPLIANT | Our structural steel is code tested and approved for commercial applications and provides an exceptionally durable and safe barrier to your outdoor space.







аск

DIGCK SHIU

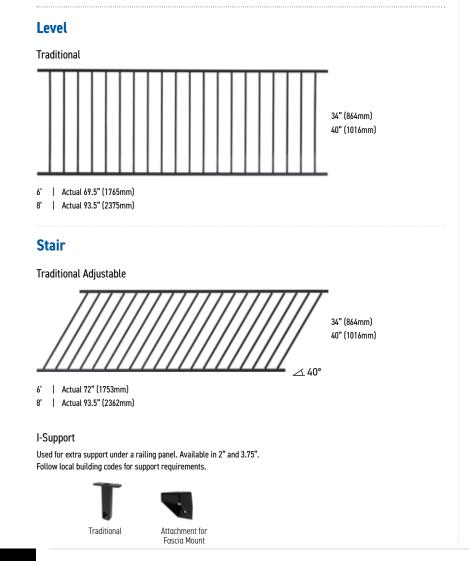
— Simple Assembly —





COMMERCIAL STEEL RAILING

1 INFILL PANELS Panels can be used with several types of posts such as steel, wood, vinyl or composite



2 POSTS & BRACKETS

Posts

All post base plates have a hole in the center enabling ease of wiring for lighting installations

39.5" (1003mm) Surface Mount **49" (1245mm)** Fascia Mount Goes with 34" (864mm) Level Railing panel

55" (1397mm) Surface Mount

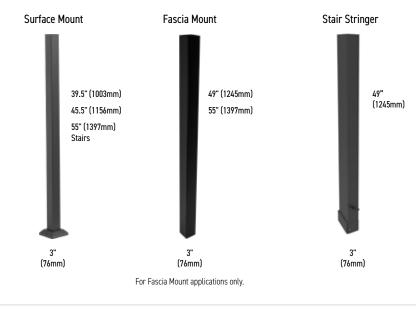
45.5" (1156mm) Surface Mount **55" (1397mm)** Fascia Mount Goes with 40" (1016mm) Level Railing panel or 34" (864mm) Level Railing panel when using Accent Top Panel. Also used with 34" (864mm) Stair Railing panel.



Post Base Cover (included in Post Box with 39.5" (1003mm), 45.5" (1156mm) and 55" (1397mm) Posts with base plate)

49" (1245mm) ADJ Stair Stringer Post can be used with any of FBP's level or adjustable steel infill panels when used in conjunction with c-channel. No welding required.

Goes with 40" (1016mm) Stair Railing panel or 40" (1016mm) Level Railing panel when using Accent Top Panel.



Brackets

For stair panel installation, use Universal Brackets with angle adjusters, adjustable Collar Brackets or Simplified Stair Brackets.

Universal Bracket

Hidden Fasteners (Patented)





UB (Level) 05 (1.25"/32mm) 06 (1.50"/38mm) When using Accent Top Panel

UB-ANG 05 (1.25"/32mm) Add to Universal Bracket for Stair or Angle/Miter Application

Simplified Stair Bracket

For stair applications only. One package of 4 brackets are needed to install one stair panel.



SSB 05 (1.25"/32mm) Use for stair panels with 1.25" (32mm) rails

Collar Bracket Traditional Fasteners





CBS-ADJ (Angle/Miter)

05 (1.25"/32mm)



CB (Level) 05 (1.25"/32mm)

CB-ADJ (Stair) 05 (1.25"/32mm)

Fascia Mount Bracket





3" Straight Bracket

3" Inside Corner Bracket 3" Outside Corner Bracket



MAINTENANCE FREE

EASY INSTALLATION

PRE-WELDED PANELS



BERSONALIZATION

Panel Accessories

Accent Top Panel | Actual 93.5" (2375mm) x 5" (127mm)



8' Ring Top



8' 3 Rail

Cap Rail Clip

Use 1.25" (32mm) Cap Rail Clip to attach wood or composite board to top rail of panel



Post Accessories

Caps Without Lighting Capability



Pressed Dome Cap 3" (76mm)

Ball Cap 3" (76mm) (Gloss Black only)

LED Cap Light Kit Light 1, 2, 3 or all 4 sides. Total of 4 lights.

With Lighting Capability

*For more lighting options, visit page 44 for more information

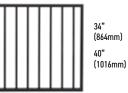
Caps



LED Glow Light Kit Available in 2" (51mm), 3" (76mm), 3.5" (89mm), 4" (102mm), 5" (127mm) and 6" (152mm)

GATES Hinges, Locks, and Latches sold separately

Traditional Gates





Gate Kit #2

Hinge



Lock & Latch

Works with Fe²⁶ PLUS Gates. Kit includes a Latch and 2 Hinges.











HOME IN ON THIS SIMPLE SOLUTION.

Al¹³ HOME[™] aluminum railing is an affordable, high quality, long-lasting railing system that is virtually maintenance-free. It's panelized and can be installed with pre-attached brackets to make installation a breeze. Al¹³ HOME offers the contractor multiple customization options. Give residential customers the look they want without compromising the quality they expect from Fortress[®].

Al¹³ HOME can be customized with vertical cable or Pure View[®] glass infills. Create a one-of-a-kind look and fulfill your vision.



FEATURES & BENEFITS

AFFORDABLE CUSTOMIZATION | With a variety of top rail and infill panel options to choose from, you can create your desired look without breaking the bank.

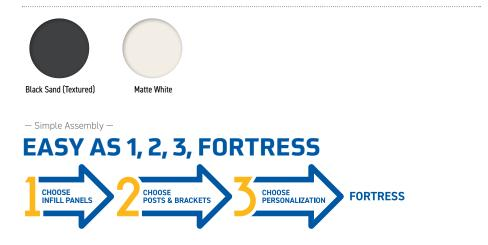
LOW MAINTENANCE | FortressLock powder-coated finish resists corrosion and is UV protected to preserve the look and integrity of your railing for years to come.

EASY INSTALLATION | Spend more time enjoying your outdoor space and less time building it.

OPTIONAL ILLUMINATION | Elevate the level of safety and ambiance in your outdoor space with the addition of FortressAccents[™] LED lighting.



COLORS




Al¹³ HOME[™]

ALUMINUM RAILING

1 INFILL PANELS Infil Panels can be used with several types of posts such as Metal, Wood, Vinyl or Composite. Infill Panels must be installed with an Accent Top Rail (ATR) or a drink rail attached with Fortress cap rail clips.

Level



6' | Actual 69.5" (1765mm) 8' | Actual 93.5" (2375mm) Includes I-Support

Pure View[®] Glass Panels



31.5" (800mm) 39" (991mm)

56.25" (1429mm)

61.25" (1556mm)

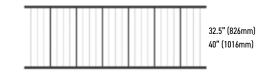
12.25" (311mm) 36.25" (921mm) 18.25" (464mm) 41.25" (1048mm) 24.25" (616mm) 46.25" (1175mm) 31.25" (794mm) 51.25" (1302mm)

Full Glass Panel Top & Bottom Rails



6' | Actual 69.5" (1765mm) Includes I-Support





6' | Actual 69.5" (1765mm) 8' | Actual 93.5" (2375mm) Includes I-Support

Pure View[®] Glass Balusters



Glass Baluster Top & Bottom Rails



6' | Actual 69" (1753mm) Level 6' | Actual 73" (1854mm) Stair Includes I-Support

31.85" (809mm)

39.35" (999mm)

32.5" (826mm) 40" (1016mm) ∕ 40° 6' | Actual 72" (1829mm) 8' | Actual 93.5" (2375mm) Includes I-Support Adjustable Vertical Cable 32.5" (826mm) 40" (1016mm) ∠ 38° 6' | Actual 65.5" (1664mm) 8' | 93.5" (2375mm) Includes I-Support

Pure View[®] Adjustable Glass Balusters

31.5" (800mm)

34" (864mm)

40" (1016mm)

radio fiver

Stair

Traditional Adjustable

Traditional, V-Series

Cable & Pure View

l evel

I-Support




Railing Catalog

POSTS & BRACKETS

Posts

All post base plates have a hole in the center to enable ease of wiring for lighting installations. Use 2" (51mm) blank posts for Proud Post (with drink rail) and stair applications Use 2" (51mm) pre-attached bracket posts for Over-The-Post applications (OTP) Use 3" (76mm) blank and pre-attached bracket posts for Proud Post applications





3"


(76mm)

45.5"

(1156mm)

51" (1295mm)





Brackets

2"

(51mm)

Hidden Fasteners



Use to connect your railing panel to your post on a level application

Straight (Level)



Use to connect your railing panel to your post for an angle application

Angle



Simplified Stair Bracket Use to connect your railing panel to your post for a stair application




Low Profile Bracket Vertical Cable or Pure

View Stair application (not level)











Fascia Mount Brackets

2" (51mm) & 3" (76mm) **Outside Corner** Hex bolt covers included



2" (51mm) & 3" (76mm) Inside Corner Hex bolt covers included

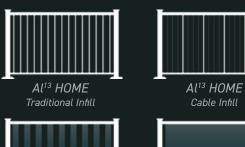


2" (51mm) & 3" (76mm) Hex bolt covers included

MORE WAYS TO CUSTOMIZE.

INFILL OPTIONS

Empower your customers to dream big with Al¹³ HOME[™] residential aluminum railing. Completely customizable and affordable with an array of infill options to add personality to any outdoor living space.



Al¹³ HOME

Glass Baluster Infill



Full Glass Panel Infill





ALUMINUM RAILING

PERSONALIZATION

Panel Accessories

Accent Top Rail

An Accent Top Rail (ATR) or drink rail is needed for all Al¹³ HOME[™] panel installations

Round | Level

- 6' | Actual 69.89" (1775mm)
- 8' | Actual 93.89" (2385mm)
- 16' | Actual 189.78 (4820mm)

Round | Stair

- 6' | Actual 79.375" (2016mm)
- 8' | Actual 100.875" (2562mm)



Post Accessories

Caps Without Lighting Capability



Flat Pyramid Cap 2" (51mm) | 3" (76mm)

Caps With Lighting Capability *For more lighting capabilities visit page 44 for more information



LED Cap Light Kit Light 1, 2, 3 or all 4 sides. Total of 4 lights.

LED Glow Light Kit Available in	
2" (51mm), 3" (76mm), 3.5" (89mm),	
4" (102mm), 5" (127mm) and 6" (152mm)	






Accent Top Rail Splices

Flat







Cap Rail Clip Use to attach wood or composite board to top rail of panel



GATES

Gate Upright Kit Panels are sold separately



Gate Kit #2 Works with Gate Uprights. Kit includes a Latch and 2 Hinges.

Hinge



Lock & Latch



NEW INFILL OPTIONS

LIFETIME WARRANTY

CUSTOMIZABLE YET AFFORDABLE

ALUMINUM RAILING

Railing Catalog

Al¹³+



SIMPLE TO INSTALL. EASY TO ENJOY.

Fortress[®] Al¹³ PLUS aluminum railing is a groundbreaking system with fully pre-welded infill panels that provide consistent quality, performance and safety. Choose from traditional infills, full glass or glass balusters. Al¹³ PLUS is attractive and easy to install thanks to its simple, pre-attached brackets on posts. Quality welding and premium powder coating create a virtually maintenance-free system designed for use in a variety of environments.



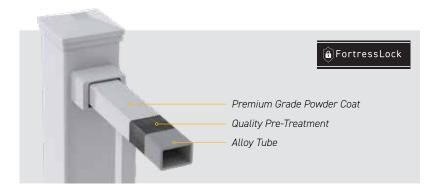
FEATURES & BENEFITS

EASY INSTALLATION | Save time on installation with a first-of-its-kind, pre-welded railing system.

DESIGN OPTIONS | Customize your look from a variety of top accent or drink rail options, versatile infill panels and colors that complement your project.

LOW MAINTENANCE | FortressLock powder-coated finish resists corrosion and is UV-protected, preserving the look of your railing for years to come.

SAFE AND CODE COMPLIANT | Pre-welded aluminum combines strength and durability in a lightweight material for commercial and residential applications.



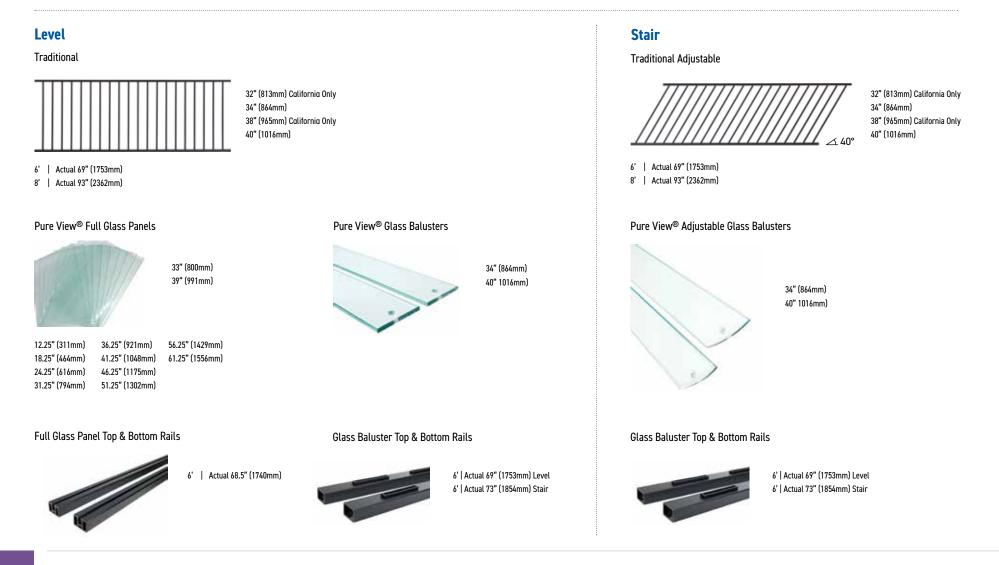
COLORS





1 PANELS

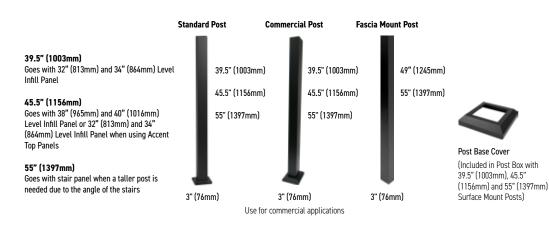
Panels can be used with several types of posts such as Metal, Wood, Vinyl or Composite.



POSTS & BRACKETS

Posts

All post base plates have a hole in the center to enable ease of wiring for lighting installations.



Evolve Brackets

Hidden Fasteners





Accent Top Rail

External (Level) Patented

External Large (Level) Only use when installing an Accent Top Panel

Stair



Angle Used for Miter applications

Low Profile Brackets





P2 Level P2 Stair (Level and Angle/Miter) Must use when installing Accent Must use when installing Top Rail





3" (76mm) Outside Corner

Hex bolt covers included

Fascia Mount Brackets



3" (76mm) Inside Corner Hex bolt covers included



3" (76mm) Straight Hex bolt covers included



LIFETIME WARRANTY

CONSISTENT **QUALITY WITH PRE-WELDED** PANELS



М NUMR A .

B PERSONALIZATION

Panel Accessories

Accent Top Panel | Actual 93" (2362mm) x 5" (127mm)

8' Ring Top

8' Circle Top

8' 3 Rail


Accent Top Rail | Actual 93" (2362mm)



8' Colonial Flat Accent Top Rail

Post Accessories

Caps Without Lighting Capability *For caps with lighting capabilities visit page 44 for more information





30

3" (76mm) Ball Cap



Cap Rail Clip Use to attach wood or composite board to top rail of panel



Caps With Lighting Capability *For more lighting capabilities visit page 44 for more information

LED Cap Light Kit

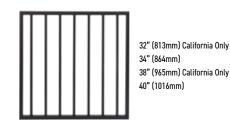
Total of 4 lights.



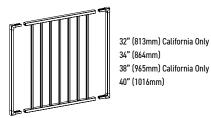
LED Glow Light Kit Available in 2" (51mm), 3" (76mm), 3.5" (89mm), 4" Light 1, 2, 3 or all 4 sides. (102mm), 5" (127mm) and 6" (152mm)

GATES Hinges, locks and latches are available

Traditional Gate



Gate Uprights



34.5" (876mm)



Gate Kit #2

Works with Traditional Gate and Gate Uprights. Kit includes a Latch and 2 Hinges.



Hinge



Lock & Latch





METAL & GLASS BALUSTER INFILL FOR WOOD OR COMPOSITE RAILS 自己的

B

32



ORIGINALITY IS TRUE TO FORM.

Fortress® Baluster Railing is offered in four distinct series: Vienna, Vintage, Mega and Glass. Designed for wood or composite railing, each series offers its own style and identity to transform your individual project design into reality. Metal balusters are pre-Galvanized and premium powder coated. They provide the ultimate combination of strength and beauty for lowmaintenance living.

25 YEAR

FEATURES & BENEFITS

BEAUTIFUL | Mix-and-match from numerous shapes, sizes and colors that include design options such as glass, square, round, belly and bow.

DURABLE | Ensured to withstand all elements and weather variables, beauty doesn't mean sacrificing strength or safety.

LOW MAINTENANCE | Whether it's our powder-coated finish that resists corrosion or the extensive warranty coverage, your custom look will be protected for years to come.

EASE OF INSTALLATION | Installation is simplified with several mounting options that mix beautifully with wood, composite and vinyl railing.



COLORS



- Simple Assembly -

EASY AS 1, 2, 3, FORTRESS

33



MITED

15 YEAR

BALUSTER INFIL

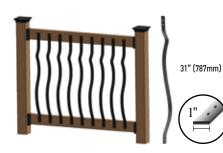
BALUSTER 1

Steel: Face Mounted

(No Mounts needed, screws included)



Vienna: Belly





Steel: Surface Mounted

Vintage: Round (Use Vintage Round EZ Mounts or Shoes for installation)



Glass: Surface Mounted

Glass Baluster with: Shoe Mount





Glass Baluster with: Mounting Clip



Glass Baluster with: Sandwich Mount (Stainless Steel Screw w/Washer)



Mega: Square (Use Mega Square EZ Mounts or Shoes for installation)





26" (660mm)

32" (813mm)

Shoe Mount





Sandwich Mount



MIX & MATCH

PRE-GALVANIZED

EASY INSTALLATION

BALUSTER RAILIN

2 MOUNTS Surface Mount Applications

Steel

В

Vintage: Round EZ Mounts (Used to install Vintage Round Balusters)



Level

Vintage: Round Nylon Shoe Mounts

and the second



Glass

Shoe



Available in Level and Stair Options for Glass Balusters Mounting Clip



Can be used with Level or Stair Glass Balusters

Mega: Square EZ Mounts (Used to install Mega Square Balusters)



Mega: Square Nylon Shoe Mounts



Rail to Post Connections (Use with nominal 2x4 wood or composite rails)



2" (51mm) x 4" (102mm) Nylon Rail Bracket Use for Level or Stair Rail Connections



45 degree/Angle (Miter) 2" (51mm) x 4" (102mm) Nylon Rail Bracket

Please Note: Mounts are chosen based on choices of balusters.



HANDRAIL SYSTEM

Hr

mound

21

38



PUT YOUR PROJECT IN SAFE HANDS

A handrail system is an important part of making your ramp or stairs friendly for those who need assistance. Fortress® offers two handrail systems: round and square. Both systems integrate with our Fortress railing product lines or can be used with any other railing system to create a safe, durable and beautiful stair installation. Enjoy peace of mind knowing the system is safe, longlasting and virtually maintenance-free.



FEATURES & BENEFITS

EASY INSTALLATION | Engineered for quick and easy installation with brackets and adapters that allow connections at virtually any angle.

DESIGN OPTIONS | Our smooth and continuous top rail is available in both a square and round design with multiple color options that work with wood, composite, vinyl, aluminum or steel railing systems.

LOW MAINTENANCE | Our powder-coated finish resists corrosion, cracking and peeling — plus, it offers superior color retention, preserving a like-new look for years to come.

SAFE | Increase the safety of new or existing railing with the superior durability and versatility of Fortress handrails, including our Americans with Disabilities (ADA) compliant round handrail system.

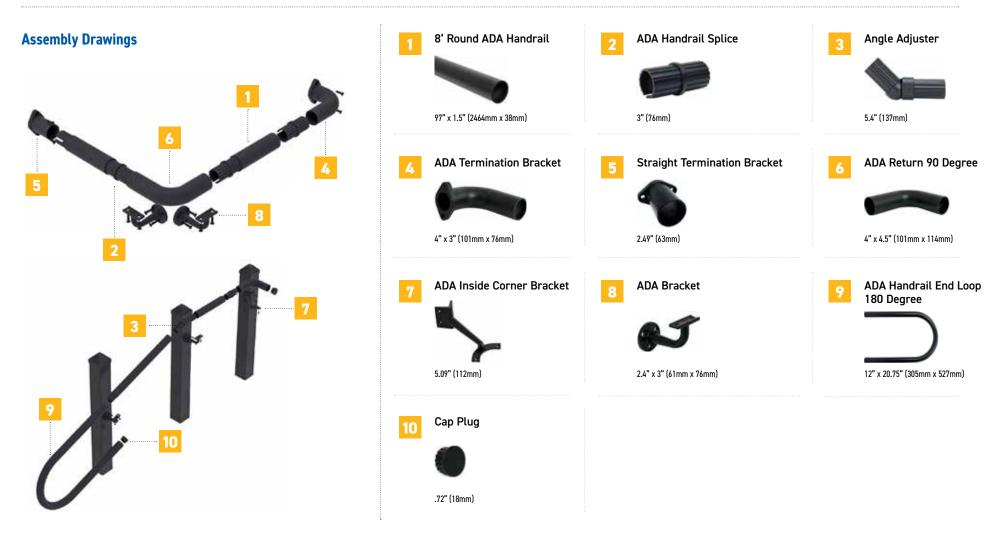









ADA HANDRAIL SYSTEM: ROUND






Hr

HANDRAIL SYSTEM

HANDRAIL SYSTEM: SQUARE





FLEXIBLE DESIGN

ADA COMPLIANT (ROUND HANDRAIL)

EASY INSTALLATION

43

LIGHTING & ACCESSORIES

Fa



SEE YOUR WORLD IN A DIFFERENT LIGHT.

Bring your outdoor space out of the Dark Ages. Check out our brilliant collection of LED lighting accessories, post caps and post base covers. Our innovative design uses the same post cap for both lit and non-lit caps. Easily transform any style with the addition of a simple waterproof LED light kit. Our coating delivers optimal performance and durability.

10 YEAR

ARRAN

I FD

Interte

FEATURES & BENEFITS

BEAUTIFUL & DURABLE | Our die-cast aluminum lighting accessories, post caps and post base covers provide the durability and high-quality performance that you've come to expect from Fortress.

VERSATILE | Use with a variety of decking and railing materials including wood, composite, vinyl, aluminum and steel.

INSTALLATION SIMPLIFIED | Plug and Play technology makes installation intuitive, simple and accurate every time.



Lighting & Accessories

LIGHTING & ACCESSORIES

1 POST CAPS & POST CAP LIGHTING

Post Caps

Fa



Gloss Black 2" (51mm) 4" (102mm) 3" (76mm) 5" (127mm) 3.5" (89mm) 6" (152mm)

4" (102mm) 5" (127mm)



Mar 123 al 1911

 Black Sand

 2" (51mm)
 4" (102mm)

 3" (76mm)
 5" (127mm)

 3.5" (89mm)
 6" (152mm)



Matte White 2" (51mm) 3" (76mm)



 Antique Bronze

 2" (51mm)
 4" (102mm)


 3" (7δmm)
 5" (127mm)

 3.5" (89mm)
 6" (152mm)

2 LED LIGHTING

LED Vertical Post Lights

Dress up your posts with LED Vertical Post Lights. They are perfect for corner posts near stairs to illuminate walkways. (0.25 Watts)



LED Surface Mount Light & Forstner Bit

Light your deck surface, path or stair treads with LED Surface Mount Lights. Use Forstner Bit for easy installation. (0.25 Watts)





LED Cap Light Kit

Transform Flat Pyramid Caps by simply dropping in the LED Cap Light Kit during new or existing FortressAccents™ Flat Pyramid Cap installation.

- Light 1, 2, 3 or all 4 sides. Total 4 lights.
- 0.5 Watt each light. Total 2 Watts
- Module (single light) 0.5 Watt

LED Glow Ring Kit

Transform Flat Pyramid Caps by dropping in an LED Glow Ring during new or existing FortressAccents Flat Pyramid Cap installation.

 Available in 2" (51mm), 3" (76mm), 3.5" (89mm), 4" (102mm), 5" (127mm) and 6" (152mm) to fit respective sizes of FortressAccents Caps

• 1.5 Watt





INSTALLATION COMPONENTS

Transformer (60w)

60w transformer that can power almost any deck project





Bulk Wire 18-2 AWG (100ft. roll)

Recommended for installation of FortressAccents[™] LED lighting



Plug & Play Components

Installation is simplified with Plug and Play technology that makes installation intuitive, simple and accurate every time. These components take the guess work out of connecting FortressAccentsTM Plug & Play lights and 60w transformer.



Plug & Play LED Light Wire-Male Ends 5' (1.542mm)

10' (3,048mm) 15' (4,572mm) 20' (6,096mm)



Plug & Play T-Splice



Plug & Play Female-Female Connector







Non-Plug & Play to Plug and & Adapter

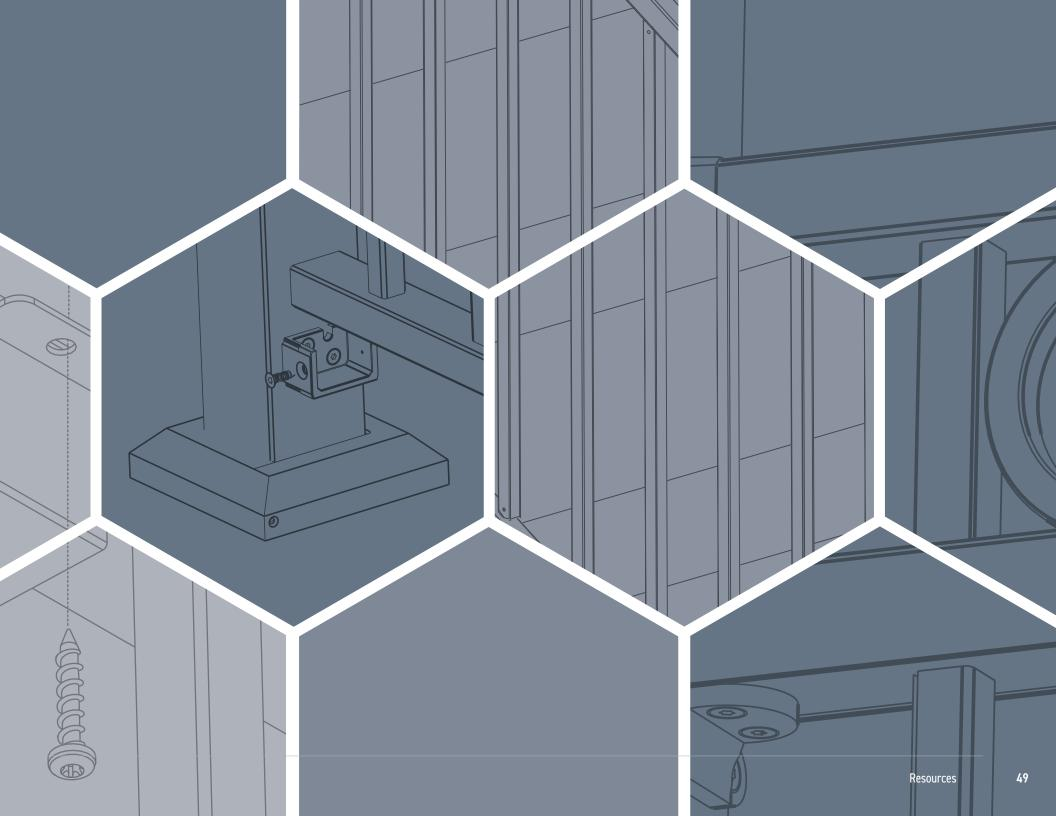


HIGHLY VERSATILE & COMPATIBLE

VIRTUALLY MAINTENANCE FREE

80% LESS ENERGY THAN INCANDESCENT LIGHTING





Fe²⁶ Steel Railing

ТҮРЕ	IRC*	IBC**	CANADA
Fe ²⁶ Traditional Panels (up to 8' (2438mm) panels) with Fe ²⁶ Universal Brackets (04) and Fe ²⁶ Posts	•		•
Fe ²⁶ Traditional Panels (up to 8' (2438mm) panels) with Fe ²⁶ Universal Brackets (04) and 4x4 Wood Posts	•		•
Fe ²⁶ Traditional Panels (up to 8' (2438mm) panels) with Fe ²⁶ Collar Brackets (04) and Fe ²⁶ Posts	•		•
Fe ²⁶ Traditional Panels (up to 8' (2438mm) panels) with Fe ²⁶ Collar Brackets (04) and 4x4 Wood Posts	•		•

* One-& Two-Family Dwellings ** All Use Groups

Fe²⁶ PLUS Steel Railing

ТҮРЕ	IRC*	IBC**	CANADA
Fe ²⁶ Traditional Panels with Fe ²⁶ Collar Brackets and Fe ²⁶ Posts 3" (76mm)	•		•
Fe ²⁶ Traditional Panels with Fe ²⁶ Collar Brackets and 4x4 Wood Posts	•	•	
* One-& Two-Family Dwellings ** All Use Groups			

Fe²⁶ H-Series Cable Railing

IRC*	IBC**	CANADA
•	•	
•	•	
•	•	
	•	• • •

* One-& Two-Family Dwellings ** All Use Groups

Fe²⁶ V-Series Cable Railing

ТҮРЕ	IRC*	IBC**	CANADA
Vertical Cable Railing Panels with Fe ²⁶ Universal Bracket (05) and Fe ²⁶ Post 2" (51mm)	•	•	•
Vertical Cable Railing Panels with Fe ²⁶ Universal Bracket (05) and Fe ²⁶ Post 3" (76mm)	•	•	•
Vertical Cable Railing Panels with Fe ²⁶ Universal Bracket (05) and4x4 Wood Post	•	•	•

* One-& Two-Family Dwellings ** All Use Groups

Al¹³ HOME[™] Aluminum Railing

ТҮРЕ	IRC*	CANADA
Al ¹³ HOME [™] Railing With Straight Bracket and Al ¹³ HOME Posts (ATR or drink rail required)	•	•
Al ¹³ HOME Vertical Cable Railing with Straight Bracket and Al ¹³ HOME Posts (ATR or drink rail required)	•	•

* One-& Two-Family Dwellings

Al¹³ PLUS Aluminum Railing

ТҮРЕ	IRC*	IBC**	CANADA
Al ¹³ PLUS Traditional Railing With Evolve External Bracket and Al ¹³ PLUS Posts	•	•	•
Al ¹³ PLUS Traditional Railing With Evolve External Bracket and 4x4 Wood Posts	•	•	•
Al ¹³ PLUS Traditional Railing With Evolve P2 Bracket and Al ¹³ PLUS Posts	•	•	•
Al ¹³ PLUS Traditional Railing With Evolve P2 Bracket and 4x4 Wood Posts	•	•	•
* One-& Two-Family Dwellings ** All Use Groups			

Pure View[®] Glass Railing

ТҮРЕ	IRC*	CANADA
Pure View® Glass Baluster Steel Railing Pre-Slotted Rails with Fe ²⁶ Collar Brackets and Fe ²⁶ Posts	•	
Pure View Glass Baluster Steel Railing Pre-Slotted Rails with Fe ²⁶ Collar Brackets and 4x4 Wood Posts	•	
Pure View Glass Baluster Aluminum Railing Pre-Slotted Rails with Evolve External Brackets and Al ¹³ PLUS Posts	•	•
Pure View Glass Baluster Aluminum Railing Pre-Slotted Rails with Evolve External Brackets and 4x4 Wood Posts	•	•
Pure View Glass Baluster Steel Railing Pre-Slotted Rails with P2 Brackets and Al ¹³ PLUS Posts	•	
Pure View Full Glass Panel Railing with Evolve External Bracket and Al ¹³ PLUS Posts	•	•
Pure View Full Glass Panel Railing with Evolve External Bracket and 4x4 Wood Posts	•	•
Pure View Full Glass Panel Railing with Al ¹³ HOME™ Posts	•	•
Pure View Glass Baluster Railing with Al ¹³ HOME™ Posts	•	•

* One-& Two-Family Dwellings

FORTIFY THE FUTURE. FortressBP.com 866.323.4766

PROVEN PERFORMANCE. SMARTER SOLUTIONS."

> Trust our durable, reliable, steel and aluminum products built on a spirit of innovation and tailored to meet your unique needs.

© 2023 Fortress Building Products. Unless otherwise noted, all proprietary names are trademarks of Fortress Iron, LP. All rights reserved.

RAILING | FENCING | FRAMING | LIGHTING | PERGOLAS